

# **BETA**<sup>TM</sup>



## HIGH PERFORMANCE ERGONOMIC SEATING.

Versatility and value in professional quality ergonomic seating.

## **BETA FEATURES**



## THE BETA FAMILY



MID BACK
061 (Armless)

Unmatched, no frills support and comfort in a compact, space-saving, multi-purpose chair.



MEDIUM HIGH BACK
063 (Shown with 6K arms)

Medium to small scale ergonomic seating. Thoughtfully designed with an array of complementary options for smaller frames and statures.



**SUPER BETA** 

**073** (Shown with 1A arms)

The Super Beta, with its generous 21" wide seat upgrade and high backrest, can adjust to fit 90% of your workforce. There is no better choice.



**MEDIUM & TALL STOOLS** 

**065 & 064** (Adjustable footring standard)

For laboratory or counter height tasks. Two stools; medium and tall heights, both include a height adjustable footring.



## EXTRA SMALL SCALE 063SY PS NC LB 1M (Popular configuration)

Featured options include the 16" x 16" petite seat option, nano seat height of 15¼" - 18" (from floor), lower armrest height and extra wide arm caps.



#### **EXTRA LARGE SCALE**

**073SY XW 1N** (Popular configuration)

Featured options include the roomy 24" wide x 22" deep extra wide seat and a 28" diameter extreme duty base for added strength and stability.

## BETA TECHNICAL SPECS

#### **CONTROL FUNCTIONS**



Synchron





6" backrest height adjustment.



Tension adjustable, synchronized rocking, lockable in 5 different positions.



2½" seat depth adjustment.



10° independent back angle







6" backrest height adjustment.



Tension adjustable, synchronized rocking, lockable in 5 different positions.



2½" seat depth adjustment.



MultiFunction





Independent seat & back angle adjustment.





2½" seat depth adjustment.



Height adjustable.



6" backrest height adjustment.





Tension adjustable, rocking, lockable in 5



2½" seat depth adjustment.





Seat angle adjustment.

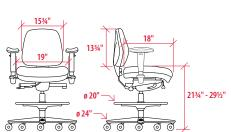


Back angle adjustment.

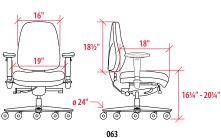
#### **OVERALL DIMENSIONS**



Reduce height by 2¼" for **OT** control w/ no **SS** specified.



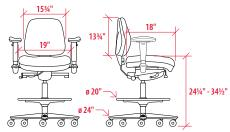
Medium Stool w/ Height Adjustable Footring



Beta Mid Back
Seat height for chairs w/ SY, SN, MF controls and OT control w/ optional SS.
Seat height for chairs w/ SY, SN, MF controls and OT control w/ optional SS. Reduce height by 2¼" for OT control w/ no SS specified.



Super Beta
Seat height for chairs w/ SY, SN, MF controls and OT control w/ optional SS. Reduce height by 2¼" for OT control w/ no SS specified.



Tall Stool w/ Height Adjustable Footring Seat height for chairs w/ SY, SN, MF controls and OT control w/ optional SS.

Reduce height by 2¼" for OT control w/ no SS specified.

Seat height for chairs w/ SY, SN, MF controls and OT control w/ optional SS.

Reduce height by 2¾" for OT control w/ no SS specified. Reduce height by 2¼" for **OT** control w/ no **SS** specified.



## **BETA CUSTOM FIT OPTIONS**

For more information about custom fit options, please contact customer service at (800) 288-1492.

#### BACKREST ADD-ONS







**TH**Inflatable Thoracic Bolster



Upholstered Headrest Height & Angle Adjustable Headrest Available on 063 & 073 models only.



UB
Upholstered Backrest Shell
Not available in vinyl or leather.
Requires 1 yd. COM.



EXTENDED TO THE STATE OF T

#### **SEAT SIZES & SHAPES**



Extended Seat Upgrade 21" wide x 19" deep Standard seat on 073 model.



Longer Seat 2" deeper than standard.



Petite Seat 16" wide x 16" deep



Shallower Seat
Shallower seat than standard.
SH20 (2" shallower), SH25 (2½"
shallower), SH30 (3" shallower).



Work Seat 18½" wide x 14½" deep

#### SEAT ADD-ONS



VS
Memory Foam Seat
1" memory foam seat topper.



Seat Tailbone Seat Cut-Out
om seat topper. Coccyx relief; includes (VS) option.



Seat Slider
Seat depth adjuster; 2½" range.
Standard on SY, SN & MF controls.





LR Leg Rest Stows away under seat. Available on seats w/ LS option only.



FT-Forward Tilt
Spacers Create Initial Forward Seat Tilt
FT08 (+2.3°), FT12 (+3.4°),
FT16 (+4.6°), FT20 (+5.7°).

#### **SEAT HEIGHT OPTIONS**



NC
Nano Seat Height
15¼" - 18"
-2¼" for OT mechanism, no SS.



STANDARD
Standard Height
16¾" - 21¼"
-2¼" for OT mechanism, no SS.



Extended Seat Height
19½" - 26¼"
-2¼" for OT mechanism, no SS.



MC
Medium Stool Height
22¼" - 30"
-2¼" for OT mechanism, no SS.



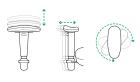
TC
Tall Stool Height
24¾" - 35"
-2¼" for OT mechanism, no SS.

## **BETA CUSTOM FIT OPTIONS**

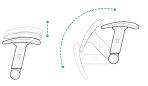
For more information about custom fit options, please contact customer service at (800) 288-1492.

#### ARMREST OPTIONS

If armrests are desired, choose an armrest, then choose an arm cap (Example: 1M).



Height, Width & Angle Adjustable Arms Shown w/ (A) Contoured Urethane Caps Standard Specify 1N to disable arm rotation.



Height Adjustable, Fold-Away Arms Shown w/ (K) Kidney-Shaped Urethane Caps Standard No width adjustment.



Height & Width Adjustable, Forward Slanting Arms
Shown w/ (K) Kidney-Shaped Urethane Caps Standard

#### **ARM CAP OPTIONS**

If armrests are desired, choose an armrest, then choose an arm cap (Example: 1M).



A
Contoured Urethane Caps
Standard on 1A & 1N arms.



Kidney-Shaped Urethane Caps Standard on 7K and 6K arms.



M
Memory Foam Caps
Extra Wide, Tapered
Not compatible w/ fold-away arms.



L U
Lockable, Urethane Caps Depth & Pivotii
Width, Angle & Depth Adjustable



## Depth & Pivoting Memory Foam Caps

#### **BASE OPTIONS**



Polished Aluminum Base 24" Diameter Standard base is black, powder coated aluminum.



**NB** Nylon Base 24" Diameter



XA
Extended Aluminum Base
28" Diameter



Footring Height Adjustable, 20" Diameter Standard on 065 & 064 models. Specify **XF** for a 24" diameter ring.



SR
Heavy Duty Standring
Height Adjustable, 21" Diameter
Available for 065 & 064 models only.
Specify XS for a 24" diameter ring.

### CASTER OPTIONS



Parquet, Hard Floor Casters Soft Outer Tread



Braking, Hard Floor Casters Anti-Runaway, Locks When Unloaded



Braking, Carpet Casters Anti-Runaway, Locks When Unloaded



Glides



Manual Locking Casters Lockable w/ Switch



#### **Exceptional Range of Seating Solutions**













**Management, Executive and Conference Seating** 













**Highly Ergonomic Seating** 













**Occasional and Stacking Chairs** 







**Auditorium and Public Area Seating** 

For further information on our comprehensive range of seating please visit our website or call our toll free number. Specifications are subject to change without notice.

#### Sitmatic

1800 Raymer Avenue Fullerton, California 92833

Tel: 800.288.1492 714.888.2500 Fax: 714.888.2505 E-Mail: Info@Sitmatic.com

Website: www.sitmatic.com



Sitmatic seating is covered by our comprehensive lifetime structural warranty. Specifications are subject to change without notice.



Sitmatic seating has passed the stringent testing procedures established by; ANSI/BIFMA and CAL 117.



Sitmatic literature is printed on certified recycled paper and paper from well-managed forests and controlled sources.



Certified

Our products are certified compliant for LEED-CI indoor environmental air quality. Choosing Sitmatic chairs for your work place contributes to a cleaner, safer, more sustainable environment.